ARTIS SURFACES

THE DEFINITIVE LAMINATE COLLECTION

WHEN INNOVATION REALLY MATTERS



WORKTOPS | SPLASHBACKS | UPSTANDS

www.artis.co.uk

Just for you because you're on top of the latest design trends and choose from the most innovative designs, we present the new Artis Surfaces Collection for 2019.

We have selected a range of 40 designs that include exclusive finishes and special effects to create contemporary yet functional kitchen environments.

Available in Square Edge and Postformed Slab-Cut this collection of 40mm and 22mm worktops has a concept for all occasions.


Artis surfaces provide the stunning ambiance of solid wood, granite, stone, marble and quartz at a fraction of their cost. We include the latest technology TrueScale laminate designs, which are faithful representations of natural stone slabs or timber; perfectly depicting their patterns with rich colour variations and striking veins. Unlike conventional laminates, TrueScale designs are printed to TrueScale proportion.

Manufactured in Great Britain by Formica Ltd and exclusively distributed by Plasman, Artis offers leading quality, reliability and long lasting performance.

Contents

4-	4	rı	10	C	ca	6
	O	ΙU	ィロ	J	Ca.	

- 7 Taxtura Salactions
- 8 Woodgrains
- 10-11 Stones
- 12-13 Marble
- 14-15 Granite
- 16-17 Snow Sparkle
 - 18 Plain Colours
 - 19 Bohemian Chrome
 - 20 Finish the Look
 - 21 Product Matrix
 - 23 Care and Maintenance



TrueScale



White Calacatta



Bianca Luna



Grigio Lightning



Ash Concrete



Perla Concrete



Monte Viso



Platinum Formwood



River Stone



Rustic Beamwood



Dolce Vita



Planked Elm



Luna Concrete



Dolce Macchiato



Argento Lightning





Nero Lightning



Graining that accentuates the minute detail in wood surfaces.



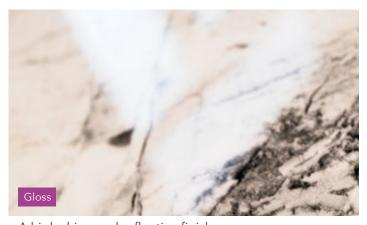
A subtle texture showing the impact of weathered stone.



A silky texture that emulates the feel of wood and stone.



A refined grain emphasising the striped effect in the design.



A high shine and reflective finish.



Gloss effect that replicates the finish of polished quartz.



A shimmering texture that refracts the light to give depth and clarity.



A warm, smooth and matt surface texture.

Woodgrains

For centuries, wood has been our most loved, enduring material; making it a primary element in creating a theme.

Our collection of Woodgrains capture the natural looking beauty of real wood through superb depth of colour, high definition print and contemporary textures.



Monterey Pine Square Edge 40mm



Northern Oak Square Edge 40mm



Rustic Beamwood Square Edge 40mm



Planked Elm Square Edge 40mm



Platinum Formwood Square Edge 40mm



Valley Oak Square Edge 40mm



Pale Ash Postformed 40mm



Seasoned Oak Postformed 40mm




Smoked Beamwood Square Edge 40mm



Amari Oak Postformed 40mm





Stone

Concrete is an extremely versatile material and has become popular in recent times for use within the home.

Our range of stunning contemporary slab laminates express the look of stone that faithfully imitates, but at minimal cost.



Antique Crema Postformed 40mm



Antique Marrone
Postformed 40mm



Urban Grey Postformed 40mm



Ash Concrete Square Edge 40mm



Perla Concrete Square Edge 40mm



River Stone Postformed 40mm



Luna Concrete Square Edge 40mm



Marble

Marble has been used since ancient times and was once so expensive it was only seen in palaces and monuments.

These marble laminate surfaces use the latest technology to make a big statement without the need for a big budget.




White Calacatta
Postformed 40mm



Grigio Lightning Postformed 22mm



Grey Herringbone Square Edge 22mm



Argento Lightning
Postformed 22mm



Nero Lightning Postformed 22mm



Granite

Granite is a beautiful natural stone with a distinctive appearance and has been in use for thousands of years.

Our Granite laminate replicates this natural wonder at a fraction of the cost and takes very little time to install.



Bianca Luna Postformed 40mm



Dolce Macchiato
Postformed 40mm



Dark Storm Postformed 40mm




Monte Viso Postformed 40mm



Asteroid
Postformed 40mm



Dolce Vita Postformed 40mm



Snow Sparkle

With stunning metallic-gloss accents, Snow replicates the finish of polished quartz at a fraction of the cost.


Sparkling under direct sunlight or focused lighting, matching splashbacks complete the look, accentuating the feeling of space.




Icicle Postformed 40mm



Snowstone Cream Postformed 40mm



Snowstone Smoke Postformed 40mm



Snowstone Slate Postformed 40mm



Snow Blanco Postformed 40mm




Midnight Snow Postformed 40mm




Plain Colour

We have revamped our take on Black and White and produced stunning textures which give a modern twist.



Blanche Postformed 40mm



Nero Postformed 40mm




Black Ice Postformed 40mm





Bohemian Chrome

Highlighted by the latest technology and Chrome Duo Edging, Bohemian adds a striking reflective ambience to the modern kitchen, fusing with appliance and door furniture elements.



Snow Blanco Square Edge 40mm



Snowstone Cream Square Edge 40mm



Snowstone Smoke Square Edge 40mm

Accessories Finish the look

Edging Availability

We supply edging in three formats to match our range of square and postformed worktops:

Square Edge

PP edging, available in 1m increments (purchase separately)

Bohemian Chrome

ABS edging, available in 1m increments (purchase separately)

Postformed

Laminate edging, available in 1.2m lengths (included with each worktop)



Formica Lifeseal®

Premium all purpose adhesive sealant

Formica Lifeseal is a colour matched sealant and adhesive that gives the perfect finish to your Artis surfaces:

- Colour matched to worktop surfaces (please see matrix above)
- 290 ml cartridge designed for use with a standard mastic gun
- Easy and flexible to work with for bonding, sealing and finishing

Formica Lifeseal is matched by decor, please use the reference guide below. Although not decor matched a clear Formica Lifeseal sealant is also available (FLS-00-CL-01).



	•				40mm										22r	22mm			Accessories		
Product mati	rix		Formica	× 600	009 ×	x 665	× 900	× 600	× 600	x 665	x 665	× 900	× 900	× 600	× 600	x 665	3000 × 900	3000 x 100 x 20 Upstand	3000×1200 ×8 Splashback	ging	Laminate Edging
Design name	Texture	Edge detail	Lifeseal® colour match	4100 × 600	3000 x 600	3000×665	3000 × 900	3600×600	1800 x 600	3600 x 665	1800 x 665	3600×900	1800 × 900	4100 × 600	3000 × 600	3000 × 665	3000	3000 Upsta	3000 Splas	PP Edging	Lamir
Amari Oak	Grained	Postformed	FLS60BR05	•	•	•												•	•		•
Antique Crema	Erosion	Postformed	FLS15GY02	•	•	•												•	•		•
Antique Marrone	Erosion	Postformed	FLS20GY05	•	•	•												•	•		•
Argento Lightning	Natural	Postformed	FLS75GY00											•	•	•	•	•	•		•
Ash Concrete	Natural	Square	FLS05WH00	•	•	•	•											•	•	•	
Asteroid	Burnish	Postformed	FLS60BR05					•	•	•	•	•	•					•	•		•
Bianca Luna	Gloss	Postformed	FLS70GY35							•		•						•	•		•
Black Ice	Burnish	Postformed	FLS90BK05					•	•	•	•	•	•					•	•		•
Blanche	Erosion	Postformed	FLS05WH00	•	•	•	•											•	•		•
Dark Storm	Gloss	Postformed	FLS60BR05					•		•		•						•	•		•
Dolce Macchiato	Burnish	Postformed	FLS40BR20					•	•	•	•	•	•					•	•		•
Dolce Vita	Burnish	Postformed	FLS55GY02					•	•	•	•	•	•					•	•		•
Grey Herringbone	Smooth	Square	FLS05WH00											•	•	•	•	•	•	•	
Grigio Lightning	Natural	Postformed	FLS05WH00											•	•	•	•	•	•		•
Icicle	Snow	Postformed	FLS70GY35					•		•		•						•	•		•
Luna Concrete	Natural	Square	FLS70GY12	•	•	•	•											•	•	•	
Midnight Snow	Snow	Postformed	FLS90BK05					•		•		•						•	•		•
Monte Viso	Erosion	Postformed	FLS15GY02	•	•	•	•											•	•		•
Monterey Pine	Finegrain	Square	FLS55GY02	•	•	•	•											•	•	•	
Nero	Erosion	Postformed	FLS90BK05	•	•	•	•											•	•		•
Nero Lightning	Natural	Postformed	FLS90BK05											•	•	•	•	•	•		•
Northern Oak	Natural	Square	FLS10GB01	•	•	•	•											•	•	•	
Pale Ash	Grained	Postformed	FLS20GY05	•	•	•	•											•	•		•
Perla Concrete	Natural	Square	FLS70GY40	•	•	•	•											•	•	•	
Planked Elm	Finegrain	Square	FLS10GB01	•	•	•	•											•	•	•	
Platinum Formwood	Natural	Square	FLS70GY35	•	•	•	•											•	•	•	
River Stone	Erosion	Postformed	FLS15GY02	•	•	•	•											•	•		•
Rustic Beamwood	Finegrain	Square	FLS70GY35	•	•	•	•											•	•	•	
Seasoned Oak	Natural	Postformed	FLS30BG10	•	•	•	•											•	•		•
Smoked Beamwood	Grained	Square	FLS40BR20	•	•	•	•											•	•	•	
Snow Blanco	Snow	Postformed	FLS05WH00					•		•		•						•	•		•
Snow Blanco	Snow	Chrome	FLS05WH00		•		•											•	•	•	
Snowstone Cream	Snow	Postformed	FLS20GY05					•		•		•						•	•		•
Snowstone Cream	Snow	Chrome	FLS20GY05		•		•											•	•	•	
Snowstone Slate	Snow	Postformed	FLS90BK05					•		•		•						•	•		•
Snowstone Smoke	Snow	Postformed	FLS75GY00					•		•		•						•	•		•
Snowstone Smoke	Snow	Chrome	FLS75GY00		•		•											•	•	•	
Urban Grey	Erosion	Postformed	FLS70GY40	•	•	•	•											•	•		•
Valley Oak	Grained	Square	FLS55GY02	•	•	•	•											•	•	•	
White Calacatta	Gloss	Postformed	FLS05WH00					•		•		•						•	•		•



Splashbacks & upstands

Splashbacks

Artis splashbacks are a stylish and contemporary alternative to traditional tiling in kitchen design. They are hygienic, easy to maintain and require no grouting.

Providing an inspirational look, Artis splashbacks come in a full sheet size for design flexibility so you can completely cover your wall space with minimum joints or install floor to ceiling where appropriate.

Artis splashbacks are installed with standard joinery procedures and with our Gloss, Snow, Granite and Burnish styles, offer a practical and cost effective solution to bespoke glass, quartz or natural stone which require templating and specialist installation.

Splashbacks should always be installed at least 130mm from a hob or heat source.

Upstands

Create clean uncluttered lines between your wall and worktop with an Artis upstand. Used as an addition or alternative to tiling; upstands help to perfect the finish of your kitchen.

Matching upstands are available across the full range of Artis Original and Bohemian worktops.

Artis guarantees

Artis is guaranteed for its lifetime.

Artis will make good by repair and/or replacement (at its discretion) any Artis product of its manufacture which can be shown to have failed by reason of defects in its manufacture, subject to fair wear and tear, provided that the product has been installed and used in accordance with the manufacturer's instructions and that the products are used for their intended purpose. Proof of date and place of purchase required.

This guarantee is in addition to your statutory rights as a consumer and does not affect your rights in any way.

Advice on installation

Before proceeding with fabrication or installation work, please ensure that the Artis Installation, Care and Maintenance leaflet has been carefully read which can be located in the Artis worktop packaging, from your Artis dealer or on line at www.artis.co.uk.

Products must be properly acclimatised and checked for quality prior to fabrication or installation procedures.

All stated dimensions are nominal.

Quality, care & maintenance

Quality

Manufactured with the finest materials, Artis Surfaces offer a stylish yet durable solution for everyday living.

Independently tested to BS/EN438,Artis work surfaces are designed to withstand knocks, abrasions, chemicals cigarette burns, steam, stains from juice, tea, wine or coffee. They are also highly resistant to heat, although we recommend the use of a protective pad or trivet as saucepan and casserole bottoms can become extremely hot. Please also avoid chopping and cutting directly on the laminate surface.

Artis select E1 grade high density particle board for strength and stability. Its homogenous construction generates excellent machining capability for sink and hob cut outs and mitred joints. Artis Original postformed surfaces have a cast resin drip edge to seal the underside against moisture penetration from every day spills.

Performance Characteristics

Laminate surfaces are a practical and hygienic solution, however, please be aware that wear and tear is more visible on gloss and darker laminate surfaces. Additional care should be taken during handling, installation and use of these products.

Laminate surfaces with ABS or PP square edges are more susceptible to moisture ingress at the top and bottom of the factory finished edges. Although the adhesive used in their manufacture is moisture resistant, it is not waterproof; so extra care should be taken with these products and accidental spillages or standing water wiped up immediately.

Care and Maintenance

Artis worksurfaces are so easy to maintain. On a day to day basis, all you need to do is wipe them down with a moist cloth and your favourite mild detergent.

For more stubborn marks such as fruit juice or coffee, leave the detergent to soak on the surface for a little while before rinsing thoroughly. Gloss and darker surfaces require buffing up to a shine after their normal wipe down to maintain their appealing looks.

Obviously your worktop can become damaged if mistreated, so we recommend some sensible measures like placing hot pans or casserole dishes on protective mats and mopping up spills quickly.

Full details can be found in the Artis Installation, Care and Maintenance leaflet. These are included with every worktop purchased but if you need a copy, please ask your Artis dealer. All Installation Care and Maintenance guides must be passed on to the consumer as they form an integral part of the product guarantee. Incorrectly installed or poorly maintained products are not covered under the guarantee.

Artis reserves the right to change specifications at any time without notice. Every effort has been made to achieve faithful representations of our product in this brochure but due to printing limitations, we recommend that samples of the actual material are requested before purchasing.

Our easy to navigate brochure with larger scale photography eases the selection process but we do recommend you view an actual sample of the material to appreciate the full beauty of our designs and textures.

Please contact us at samples@artis.co.uk with your name and address details and we'll post you the sample of your preferred colour.

Artis is exclusively distributed by:

Plasman Laminate Products Ltd Marquis Street Levenshulme Manchester M19 3JZ

> 0161 224 0333 sales@plasman.co.uk www.plasman.co.uk

ARTIS SURFACES